Monthly Report – December 2022

FAIRFIELD POLICE DEPARTMENT





Chief Robert Kalamaras

Fairfield Police Department

www.fpdct.com



Section 1: Bureau / Division Reports

Field Services Bureau / Noteworthy Police Work / Community Events

Retirements/Resignations/promotions

Assignments

Bureau Reports

Section 2: Statistical Activity Summary


Calls for Service Totals Motor Vehicle Activity Criminal Arrest Summary Calls for Service Breakdown Report Parking Ticket Summary

Statistical Activity Summary

Field Services Bureau / Noteworthy Work / Community Events

12/28/22 File 22-43190 Burglary in Progress Luigi's Restaurant 170 Post Rd.

Suspect Info: Jorge Padilla DOB 11/3/73 Charges: Burglary 3rd 53a-103 Poss. Of Burglary tools 53a-106 Criminal Mischief 2nd 53a-116 Larceny 5th 53a-125a



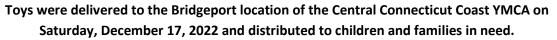
At 0105 hrs. Fairfield Police received an alarm for a Burglary in Progress at Luigi's Restaurant, 170 Post Rd. Responding officers observed a smashed from door and cash register missing. A perimeter was established by responding units. Officer Rubis located the cash register at a nearby property. Norwalk K-9 responded and tracked from that location, locating the suspect hiding on an adjacent property. The accused was also wanted by Fairfield Police for a similar crime in 2011. A quick, decisive and coordinated effort by all officers involved resulted in this highly successful outcome.

Officers Rubis, Renaldi, Chase, Harry, Mignone, Matejek and Guilfoyle we recognized for their efforts.

On December 14th he Fairfield Police Union hosted another successful Holiday Luncheon at Fairfield's Bigelow Center for Senior Activities It's always a great time meeting everyone and celebrating the holiday season!















Fairfield Police Crisis Negotiators had the privilege of attending the <u>NYPD</u>'s 6th Annual Hostage Negotiator Training Conference this past week! Our Officers are consistently seeking out and attending advanced training such as this to ensure the residents of Fairfield are provided the most professional and comprehensive services possible!



Retirements/Resignations

Transfers/Reassignments/Promotions/New Hires

Congratulations to Officers Jonathan Maisonet, Omaine Stephens and Brett Ubaldi on their graduation from the Connecticut Police Academy on Friday December 9th! They will now begin a 3-month Field Training and Evaluation Program where they will continue to learn from experienced officers.



Special Services Bureau

Traffic Safety Unit	Jan	Feb	Mar	Apr	May	Jun	Jul	Aug	Sep	Oct	Nov	Dec
Traffic Stops	371	390	405	362	108	89	180	150	118	293	233	154
Infractions Issued	239	256	250	254	73	54	101	90	58	249	108	70
Misdemeanor Summons	4	9	0	7	2	0	3	3	0	4	8	1
Accidents Investigated	34	28	28	28	32	27	16	14	21	25	20	16
Child Seat Installations	12	9	10	9	10	12	10	4	68	8	6	6
DUI Arrests	4	1	2	2	2	1	0	3	0	2	2	1

• Christmas Tree Lighting Ceremony

• FPD Toy Drive coordinated by A.I. Mark Letsch

Traffic Crash Unit	Jan	Feb	Mar	Apr	May	Jun	Jul	Aug	Sep	Oct	Nov	Dec
Accidents Investigated	67	54	76	80	66	59	83	58	71	87	86	32
Accidents with Injuries	5	10	6	9	9	8	9	10	3	5	8	7
Search Warrants	0	5	2	0	1	2	0	5	1	2	3	2
Arrest Warrants	0	4	3	2	0	2	1	1	0	1	2	1
Misdemeanor Summons	6	1	6	7	1	1	3	1	2	1	5	3
Infractions Issued	23	26	30	46	16	26	26	16	15	61	17	27
Fatalities	1	1	3	2	2	*1	0	1	0	0	0	0

Animal Control Complaints Wildlife Complaints Animals Tested for Rabies Animals Positive / Rabies Animal Bites Written Warnings Infractions Misdemeanors

ntrol	Jan	Feb	Mar	Apr	May	Jun	Jul	Aug	Sep	Oct	Nov	Dec
aints	65	56	66	75	94	88	88	65	73	87	55	86
aints	22	22	24	27	43	37	39	31	39	52	19	43
abies	1	1	1	1	0	0	2	4	0	0	1	1
abies	0	0	0	0	0	0	0	0	0	0	0	0
Bites	2	0	4	1	4	4	3	2	1	2	2	2
nings	2	3	6	8	7	5	6	4	4	4	4	4
tions	0	4	1	2	2	1	2	1	1	2	0	1
nors	0	0	1	0	0	0	0	1	0	0	0	0
		A !.		al a al c		7 - 1 -	1 -	-+- 4 F				

Animals impounded: 9 total7 dogs, 1 cats,1 Ferret Beach/Open Space: increased reports of Bobcat sightings

Note: Third part time Animal Control Officer hired – Emily Bump

(recent Seasonal DEEP Officer) currently going through civilian new hire process. Background investigation and fingerprints conducted by Detective Bureau. Currently waiting for appointment with Human Resources.

Traffic Enforcement Targeted Areas:

- Melville Avenue
- Pansy Road @ Stillson Road
- Congress Street
- Bronson Road @ Cidermill Lane
- Galloping Hill Road @ Wyncum Valley Road
- Morehouse Highway @ Bulkley Drive
- Brookside Drive @ Hillbrook Lane
- French Street
- Pequot Avenue at Southport Beach
- Holland Hill Road @ Crestwood Road
- Stratfield Road @ Argonne Street

Marine Unit	April	May	JUN	JUL	AUG	SEPT	ОСТ	NOV
Complaints	NA	20	36	30	37	27	31	7
Boats Towed	NA	4	4	3	4	3	4	3
Written Warnings	NA	0	0	0	0	0	0	0
Arrests	NA	0	0	0	0	0	0	0
Safety Inspections	NA	1	2	9	0	0	3	0
Total Calls For Service	NA	20	36	30	37	27	31	0
Hours Underway	NA	50	120	204	220	210	130	30
Community Events	NA	2	4	1	3	1	1	0
Location Checks	NA	3	10	40	51	22	19	7
Fatalities	NA	0	0	0	0	0	0	0

Marine Unit assisted with 2 COBRA security details in December 2022 . The 33 trailer repair Project was completed and delivered in December but expensed earlier in the calendar year.

Administrative Services Bureau

_			
	201		~
			v
			~
			-

TRAINING COMPARISON	2018	2019	2020	2021	2022
CIT	24	155.5	143.5	208.5	705
COLLECT/CIRMA	7	322	651	114	140
DETECTIVE	208	612	89.5	361	700.5
DOMESTIC VIOLENCE	32	40	8	28	4
EMS	414	678	424	944	892
ESU SNIPER	168	199	237	248	280
ESU TEAM	1684	1330	1060	1532	1800
EXECUTIVE	201	226.5	119	640.5	733
EXTRACURRICULAR	651	794	122	773.5	773
FIREARMS	1068	1410	688	1020	938
FT0	160	0	160	24	356
DEPARTMENT (in- service)	0	0	752	0	52
INSTRUCTOR POST	251.5	283	109	413	747
INSTRUCTORS	1759.5	1188	1101	811	1306
K-9	612	1148	807	300	448
MARINE DIVE	162	591	506	350	748
RECERTIFICATION	749	785	506.5	288	1484
SRO	271	400	138	205.5	124
TRAFFIC	567	888	272	1008	674
Total Hours	8989	11050	7893.5	9269	12904.5

TRAINING 2022	JAN	FEB	MAR	APR	MAY	JUN	JUL	AUG	SEP	OCT	NOV	DEC	TOTALS
CIT	52		56	235		120	8	123	82		1	28	705
COLLECT/CIRMA	50	42	8	2	2	6	2	2		12	4	10	140
DETECTIVE	35	40	8	45.5	256	24	3		22	100	135	32	700.5
DOMESTIC VIOLENCE	4												4
EMS				24		24		60			272	512	892
ESU SNIPER	24	24	24	24	16	24	24	24	24	24	24	24	280
ESU TEAM	112	120	136	40	208	112	112	616	120	120	104		1800
EXECUTIVE	128	144	301		20		8	4	40	48	40		733
EXTRACURRICULAR		75	10	51	6		80	192	7	80	216	56	773
FIREARMS						92			12		738	96	938
FT0			112	80		68	24					72	356
DEPARTMENT (in- service)							9	28	15				52
INSTRUCTOR POST	6	12	42	108	16	21	67	52	34	255	72	62	747
INSTRUCTORS	27		104	190	97	88	42		64	44	554	96	1306
K-9	16		24	24	16			8	16	40	128	176	448
MARINE DIVE	32	40	40	98	40	150	88	76	32	32	72	48	748
RECERTIFICATION	80		336	552	136	276	104						1484
SRO	6	8	7					61			42		124
TRAFFIC	96	96		24	190	65	25	32	112	16	18		674
Total Hours	668	601	1208	1497.5	1003	1070	596	1278	580	771	2420	1212	12904.5

Emergency Communication Center \ Noteworthy Work

	Jan	Feb	Mar	Apr	May	June	July	Aug	Sep	Oct	Nov	Dec
Total Incoming Calls	8,163	6,937	8,293	7,751	8,723	9,020	8782	8771	8970	8353	8022	8705
Total 911 Calls	1772	1,578	1,779	1,722	1,814	1,856	1841	1811	1913	1720	1727	1815
Total Outgoing Calls	2,345	1,886	2,243	2,175	2,307	2,509	2228	2332	2423	2287	2256	2451
Total CSFs Processed	4,044	3,910	4,344	3,552	3,813	3,529	3885	3872	4170	4388	4045	3954
% 911 Calls Under 10 Sec	95.26	96.08%	94.75%	95.12%	95.53	95.33	94.19	96.8	96.08	95.76	96.93	95.70

Emergency Communications Center Call Statistics

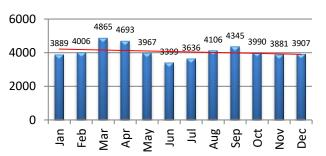
Fairfield Police Commission - Monthly Report

Section 3: Statistical Activity Summary

TOTAL CALLS FOR SERVICE

Calls for Service	Jan	Feb	Mar	Apr	May	Jun	Jul	Aug	Sep	Oct	Nov	Dec	YTD
2021	3889	4006	4865	4693	3967	3399	3636	4106	4345	3990	3881	3907	48,684
2022	4039	3910	4342	3550	3795	3529	3853	3868	4167	4464	3941	3952	47,410

Note: Includes miscellaneous calls that may not be listed under the call analysis section



Calls For Service - 2021

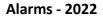
Calls for Service - 2022

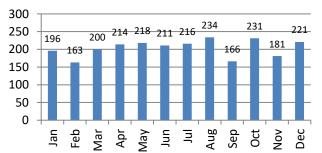


ALARM RESPONSE SUMMARY

Total Alarms		Jan	Feb	Mar	Apr	Mav	Jun	Jul	Aug	Sep	Oct	Nov	Dec	YTD
	2021	158	143	213	199	173	232	214	212	212	169	168	201	2,294
2	2022	196	163	200	214	218	211	216	234	166	231	181	221	2,451
False Alarms		Jan	Feb	Mar	Apr	May	Jun	Jul	Aug	Sep	Oct	Nov	Dec	YTD
	2021	Jan 158	Feb 143	Mar 211	Apr 199	May 173	Jun 231	Jul 214	Aug 212	Sep 212	Oct 169	Nov 168	Dec 201	







December 2022

MOTOR VEHICLE ACTIVITY

MV Accidents	Jan	Feb	Mar	Apr	May	Jun	Jul	Aug	Sep	Oct	Nov	Dec	YTD
2021	113	153	147	167	199	158	202	181	224	224	190	198	2,156
2022	191	152	186	213	235	224	203	197	207	242	219	237	2,506

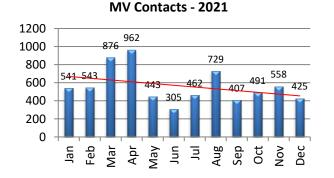
250 224 224 202 190 198 199 181 200 167 153 ₁₄₇ 158 150 113 100 50 0 Feb Aug Sep Mar Мау Jun Nov Jan Apr Jul Oct Dec

Motor Vehicle Accidents - 2021

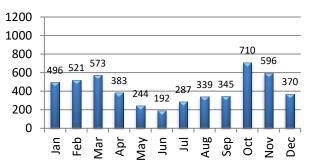
Motor Vehicle Accidents - 2022



MV Enforcement	Jan	Feb	Mar	Apr	May	Jun	Jul	Aug	Sep	Oct	Nov	Dec	YTD
Warning-2021	458	374	560	396	249	177	183	319	212	179	279	217	3,603
2022	211	225	279	123	136	114	155	184	209	379	404	239	2,658
Infractions-2021	71	134	270	520	155	95	246	367	171	267	223	150	2,669
2022	239	258	258	225	87	55	109	119	85	273	136	90	1,934
Misdemeanor-2021	8	24	38	34	31	28	25	36	17	35	42	41	359
2022	40	35	23	22	10	12	15	28	45	29	45	31	335
Custodial - 2021	3	3	8	5	8	5	4	2	2	3	8	10	61
2022	6	6	8	6	9	5	2	5	12	18	20	7	104
DUI Arrests - 2021	2	6	9	14	10	2	6	5	5	3	2	8	72
2022	5	1	10	3	7	4	7	6	2	4	11	6	66
MV Contacts - 2021	541	543	876	962	443	305	462	729	407	491	558	425	6,742
2022	496	521	573	383	244	192	287	339	345	710	596	370	5,056



MV Contacts - 2022



Fairfield Police Commission - Monthly Report

December 2022

MV Enforcement: Type	Jan	Feb	Mar	Apr	May	Jun	Jul	Aug	Sep	Oct	Nov	Dec	YTD
Speeding Violations	193	209	207	70	49	48	84	85	50	54	76	75	1200
Seatbelt Violations	0	0	0	0	0	0	1	0	0	1	20	0	22
Registration Violations	51	41	32	29	13	12	20	43	42	37	43	32	395
License Violations	19	18	15	19	14	14	8	22	20	21	26	21	217
Distracted Driving	9	6	3	140	13	1	2	6	4	202	12	3	401
Suspended Licence	12	9	11	8	9	7	3	12	16	13	16	10	126
Stop Sign Violations	111	128	135	50	103	56	98	25	17	14	17	8	762
Traffic Light Violation	15	20	26	19	9	19	17	5	8	6	13	6	163

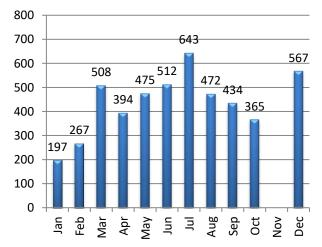
The above incidents are a overview of common violations. These statistics are not the only motor vehicle enforcement actions taken. The above show top 6 violations for the month.

PARKING TICKET SUMMARY

Total Issued	Jan	Feb	Mar	Apr	May	Jun	Jul	Aug	Sep	Oct	Nov	Dec	YTD
2021	15	108	246	249	400	642	604	462	463	428	375	573	4565
2022	197	267	508	394	475	512	643	472	434	365		567	4834



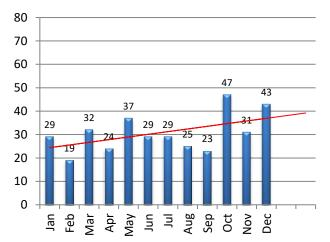
Parking Tags Issued - 2022



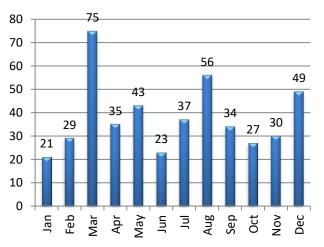
CRIMINAL ARREST SUMMARY

Criminal Arrests by Month	Jan	Feb	Mar	Apr	May	Jun	Jul	Aug	Sep	Oct	Nov	Dec	YTD
Larceny - 2021	18	14	24	20	17	18	20	17	16	26	15	29	234
2022	16	21	43	20	34	19	24	25	25	15	19	34	295
Vandalism - 2021	4	1	1	2	4	5	5	0	2	3	1	4	32
2022	0	2	5	3	4	0	3	8	1	1	7	3	37
MV Theft / Attempt -2021	0	1	0	0	2	0	0	0	0	4	1	2	10
2022	0	0	0	0	0	0	0	8	4	1	0	1	14
Burglary / Attempt - 2021	2	2	3	1	6	4	3	2	1	8	0	3	35
2022	1	3	18	7	3	0	2	9	0	2	2	7	54
Assault - 2021	5	1	4	1	8	2	1	5	4	6	9	2	48
2022	4	3	8	4	2	4	7	6	4	3	2	4	51
Robbery - 2021	0	0	0	0	0	0	0	1	0	0	5	3	9
2022	0	0	1	1	0	0	1	0	0	5	0	0	8
2021	29	19	32	24	37	29	29	25	23	47	31	43	368
2022	21	29	75	35	43	23	37	56	34	27	30	49	459

Total Criminal Arrests - 2021



Total Criminal Arrests - 2022



Domestic Violence Arrests	Jan	Feb	Mar	Apr	May	Jun	Jul	Aug	Sep	Oct	Nov	Dec	YTD
2022	5	11	8	6	3	7	10	3	6	8	4	5	76





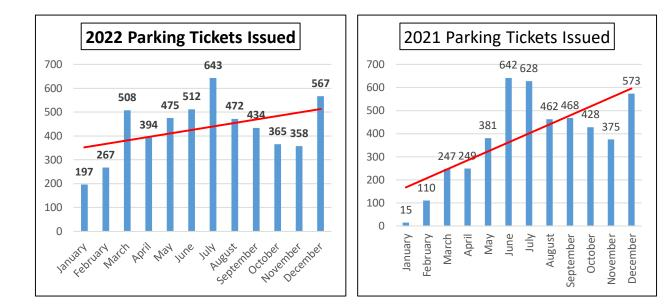
Prepared 01/03/2023 by Suzanne Kuroghlian, Parking Account Clerk/Administrator

Findings 12/01/2022 – 12/31/2022

- 567 Parking Citations Issued
- **\$17,540.74** Funds Collected

PARKING TICKET SUMMARY

Total Issued	Jan	Feb	Mar	Apr	May	Jun	Jul	Aug	Sep	Oct	Nov	Dec
2021	15	110	247	249	381	642	628	462	468	428	375	573
2022	197	267	508	394	475	512	643	472	434	365	358	567



2022 Parking Financials

FINANCIALS	FUNDS COLLECTED
January	\$7,671.28
February	\$6,663.19
March	\$12,973.91
April	\$14,466.57
May	\$15,596.37
June	\$20,072.50
July	\$24,758.20
August	\$21,731.50
September	\$19,793.30
October	\$13,937.64
November	\$12,064.78
<u>December</u>	<u>\$17,540.74</u>
TOTAL	\$187,269.98

Fairfield Police Department

Incident Statistics Report

12/01/2022 00:01 Thru 12/31/2022 23:59

Call Type Description	Total for Period
911 HANG UP	15
ABANDONED MOTOR VEHCILE	2
ALARM	1
ALARM EXCUSED	3
ALARM FALSE	217
ANIMAL COMPLAINT	79
ANIMAL RESCUE	3
ANY SITUATION	18
ASSAULT	4
ASSISTANCE	187
AUTOMATIC ALARM COMMERCIAL	49
AUTOMATIC ALARM RESIDENTIAL	61
BANK ESCORT	18
BREACH OF PEACE	52
BRUSH FIRE	2
BURGLARY - RESIDENCE	3
BURGLARY - COMMERCIAL	2
BURGLARY - GARAGE	1
BURNING COMPLAINT	3
BUSINESS/LOCATION CHECK	1174
CANCELLED ALARM	35
CAR FIRE	2
CO ALARM (CODE 2)	17
CO ALARM WITH MEDICAL CONDITIONS	2
COMMUNITY EVENT	40
DEAD ANIMAL ON ROADWAY	3
DEAD ON ARRIVAL	8
DOOR UNLOCKED	4
ELEVATOR RESCUE	3
EMERGENCY MEDICAL CALL	435
EMERGENCY MEDICAL CALL (CODE 2)	112
EMS	1
FIRE	1
FIRE-OUT REPORT	1
FIREWORKS COMPLAINT	3
FLOODING CONDITION	9
FUNERAL ESCORT	13
GPS ALERT	1
HARASSMENT	14
HOUSEHOLD APPLIANCE	1
INFORMATION	5
INSIDE LEAK (GAS)	12

Fairfield Police Department

Page 2 of 3

Incident Statistics Report

12/01/2022 00:01 Thru 12/31/2022 23:59

Call Type Description	Total for Period
INSIDE LEAK (OTHER)	1
INSIDE ODOR, MISCELLANEOUS ELECTRICAL	3
INTOXICATED SUBJECT	7
INVESTIGATION	164
INVESTIGATION-ARREST	6
INVESTIGATION-FINANCIAL CRIME	4
INVESTIGATION-FORGERY	1
INVESTIGATION-INTERNET CRIME	1
INVESTIGATION-WARRANT ARREST	25
LARCENY IN PROGRESS	1
LARCENY/THEFT	31
M.V. ACCIDENT	206
MENTAL PATIENT	5
MISSING PERSON	4
MUTUAL AID - FIRE	2
NARCOTICS VIOLATION	2
NOISE COMPLAINT	20
OUTSIDE LEAK (PROPANE)	1
OUTSIDE LEAK / SPILL	2
PACOS ASSIGNMENT	32
PARKING VIOLATION	38
PISTOL PERMIT APPLICATION	12
PUBLIC SERVICE CALL	54
RECKLESS DRIVER	27
RECOVERED PROPERTY	12
RESIDENTIAL LOCK OUT	8
ROAD HAZARD	33
SEX VIOLATION	1
SHOPLIFTER	24
STOLEN VEHICLE	8
STRUCTURE FIRE	5
SUICIDE THREAT	3
SUSPICIOUS PERSON	32
SUSPICIOUS VEHICLE	21
TEST	1
THEFT FROM MOTOR VEHICLE	34
TRAFFIC CONTROL MALFUNCTION	7
TRAFFIC STOP	11
TRAFFIC STOP - ARREST	121
TRAFFIC STOP - NO ACTION	7
TRAFFIC STOP - VERBAL	230
TRAFFIC STOP - WRITTEN WARNING	1

Fairfield Police Department

Incident Statistics Report

12/01/2022 00:01 Thru 12/31/2022 23:59

Call Type Description	Total for Period
TRESPASSER	6
UNKNOWN TROUBLE	1
VANDALISM MISCELLANEOUS	3
VANDALISM TO STRUCTURE	3
VANDALISM TO VEHICLE	2
VEHICLE ACCIDENT WITH INJURIES	31
VEHICLE LOCK IN	3
VEHICLE LOCK OUT	25
WIRES DOWN	18
	Total: 3916